RON 劍麟股份有限公司 IRON FORCE INDUSTRIAL CO., LTD.



Stock Code: 2228.TW/2228 TT



- This report and released message contains information about corporate prospects, financial updates and sales forecasts, established on the basis of internal resources and external reference sharing. The actual performance may be different from expressed or implied predictions due to uncontrollable and/or unpredictable risks.
- All prospects reflect Iron Force's expectations toward the future, and may be subject to change and Iron Force reserves the right to alter, update and change relevant information from time to time without prior notice.

Index



- **1. About Iron Force**
- 2. Industry Overview
- 3. Updating and planning
- 4. Competitive Advantages
- 5. Performance

April 27, 1977

Establishment

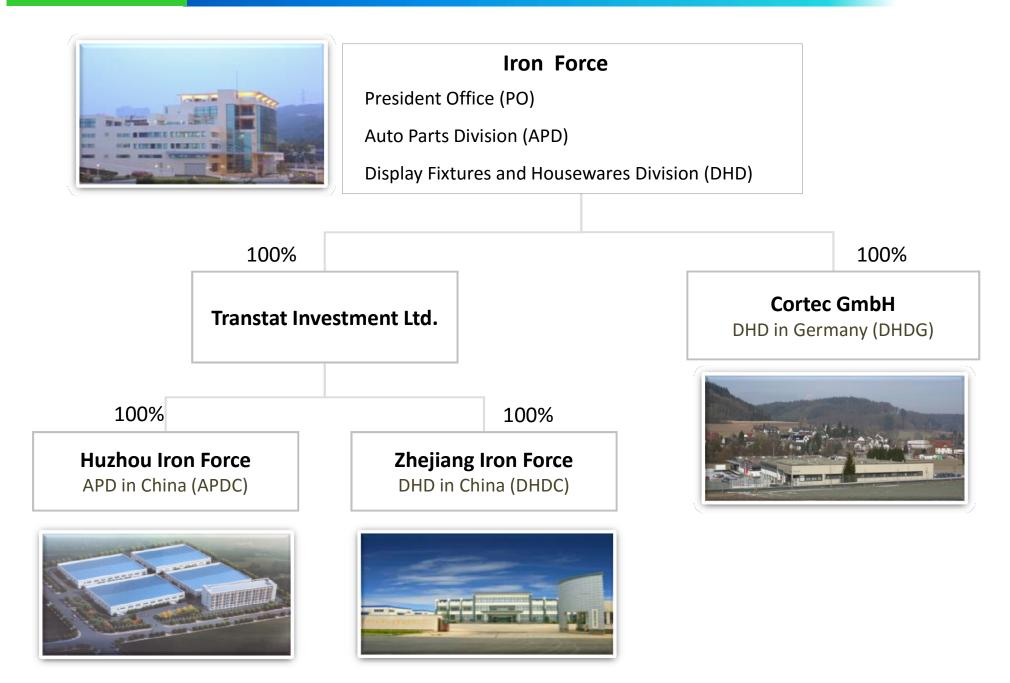


The Board of directors

	1 ,				
Employees	1,740+ (including subsidiaries in China and Germany)	Titles	Names	Main Experience	
Share capital when listed	NT\$ 735,050,400	Chairman	Alan Huang	Founder of Iron Force Industrial Co., Ltd.	
Management	Chairman: Alan Huang ; President: Hank Huang	Director	Hank Huang	Sales manager/GM/President of Iron Force Industrial Co., Ltd	
Main business	(2) Display Fixtures		Alex Chang	Previously, Chief Manager, Investment, Industrial Technology Investment Corporation; Senior VP, DelSolar Co., Ltd.	
Earnings 2015 consolidated revenue of NT\$3.9bn / net profit of NT\$620 mn Shareholding structure Others, 39% Others, 39% Chairman's family, 61%		Director	Edward Way	Previously, Chairman, Deloitte Taiwan & Chairman, Wei Yung Tu CPAs Office Currently, Chairman, YCSY Co., Ltd	
		Independent Director	Theresa Wu	Previously, Partner, PwC Taiwan Currently, Chairman, Fate Design	
		Independent Director	Yaotsu Shih	Previously, Chairman, Fu Sheng Industrial Co., Ltd; VP, Lancer Systems	
		Independent Director	Judy Chang		
Apr., 2016				4	

About Iron Force – Company Structure







Listed on TAIEX

Registered on Taiwan Emerging Stock Exchange

APDC completed a new factory in Huzhou.

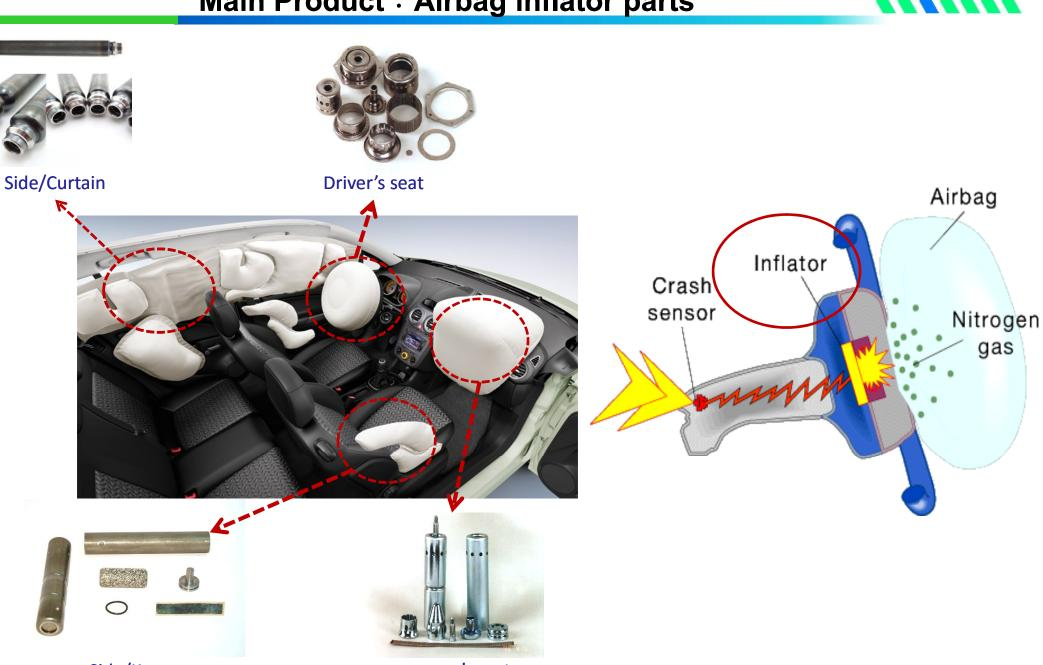
2005 DHDC factory was moved and expanded in Huzhou.
Merged Cortec GmbH, Germany. (DHDG established)
APD completed a new factory and started operating in June.
Set up auto parts production line in DHDC factory. (APDC established)

1993 Entered airbag inflator business and built a factory in Nantou, Taiwan. (APD established)
Moved display fixtures production lines to Changhua.
Built a new factory in Hangzhou. (DHDC established)

Founded YiQun company and established factories in Yingge, and produced display fixtures and various hardware.

Founded IRON FORCE by Mr. Alan Huang, in Taiwan and started import/ export business. (DHD established)

Main Product : Airbag inflator parts



Side/Knee

passenger's seat

IRON

About Iron Force – Main Product : Airbag inflator parts







Main Product : Airbag inflator parts

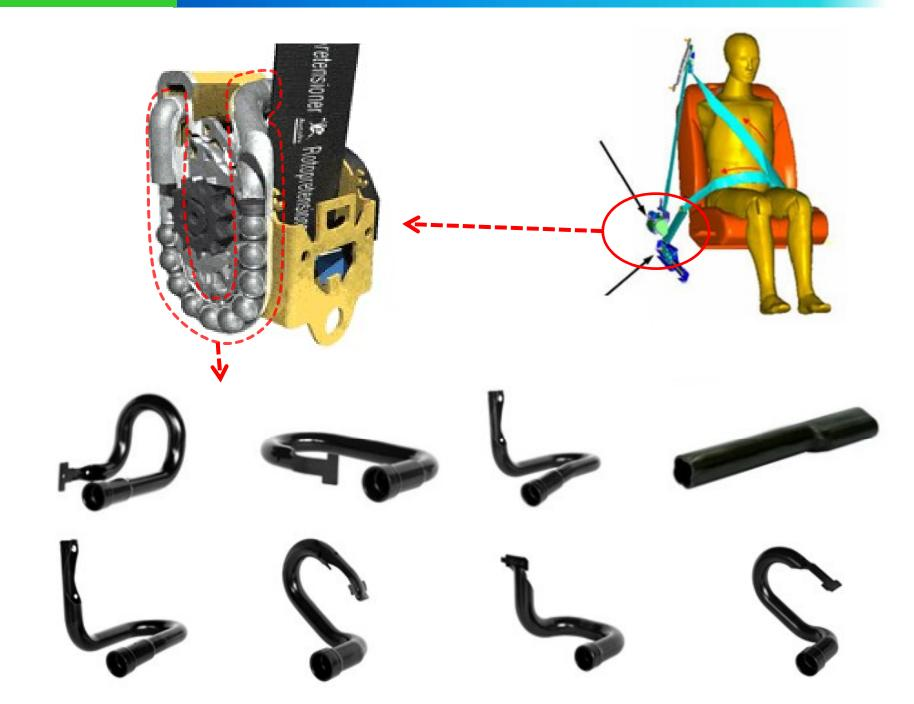






IRON

Main Product : Seat belt pre-tensional tube



Main Product : Precision tubes for electrically powered steering





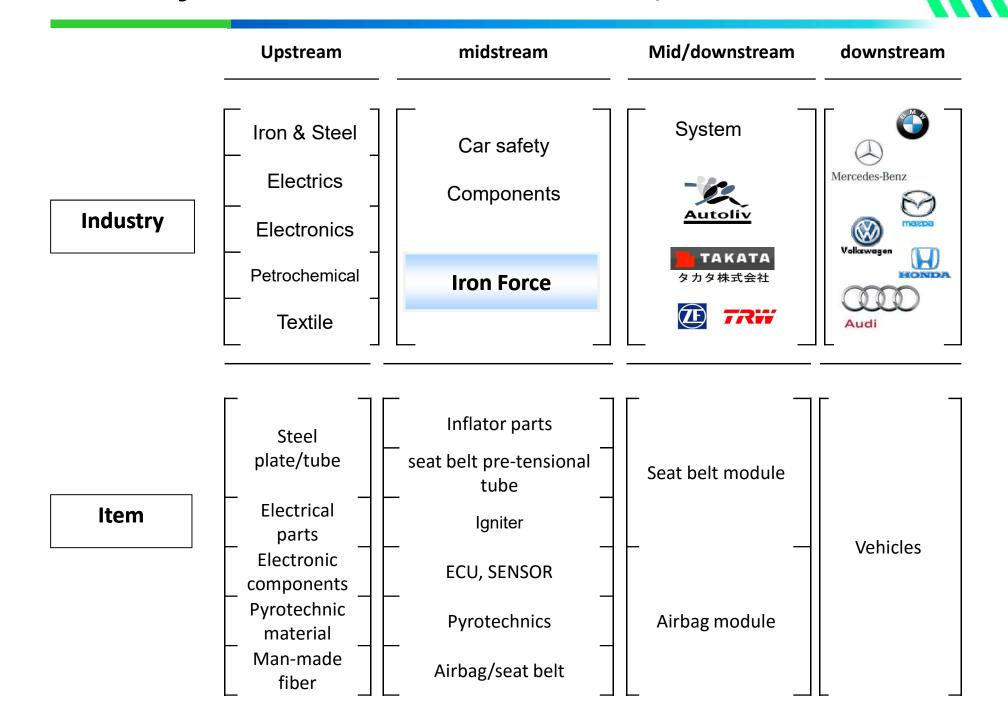
• Advantages of electrically powered steering (EPS) :

Lower fuel consumption / CO2 emission reduction Tunable steering assistance characteristics 'End of line' calibration, plus built-in diagnostics Flexible packaging in vehicle Simplified vehicle logistics Simplified supplier chain logistics





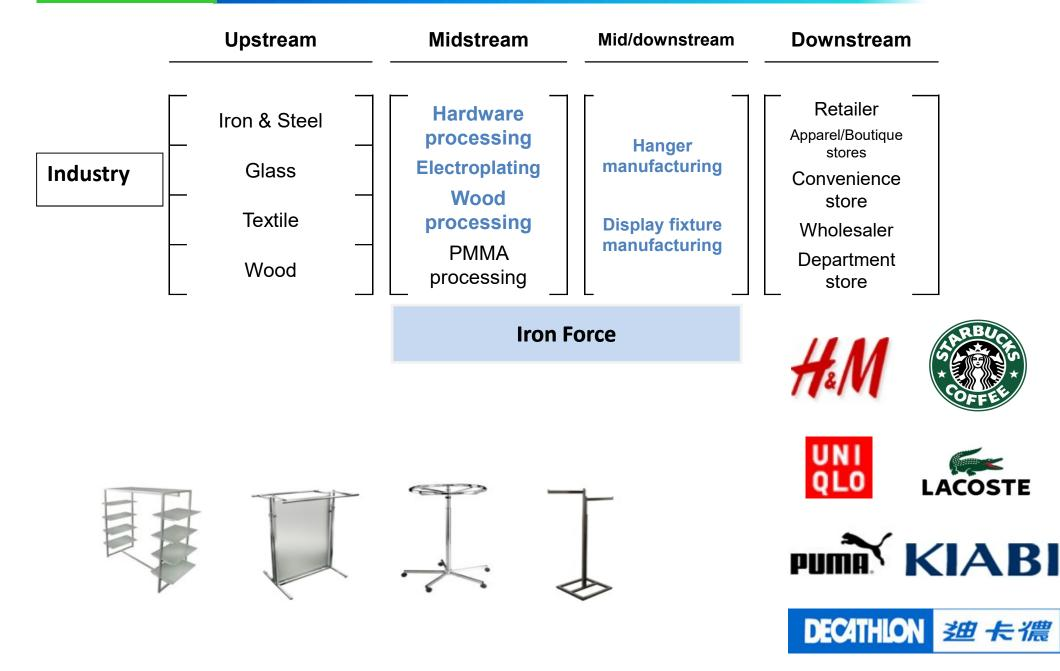
Industry Overview – Auto parts industry



Industry Overview –

Display fixtures and housewares industry



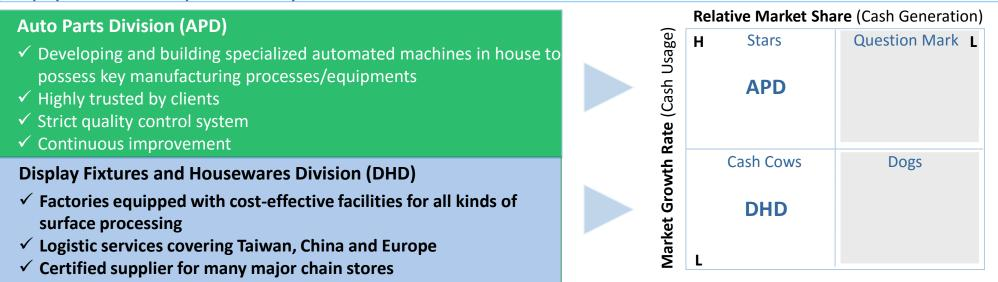


Updating & Planning –

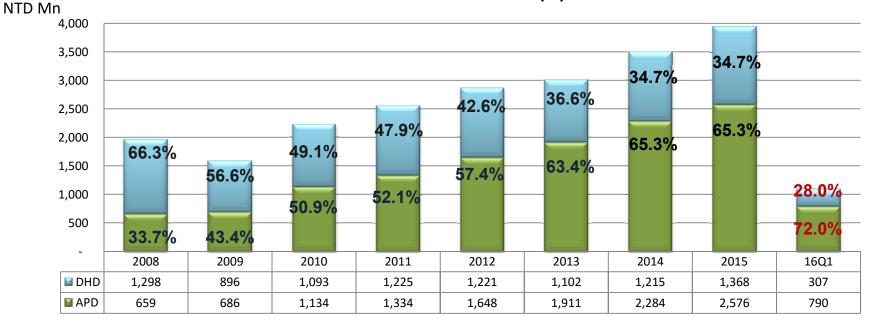
Operating overview : Product mix breakdown



Auto parts division continues to grow and has become the growth driver for Iron Force Display fixtures division provides steady cash flow

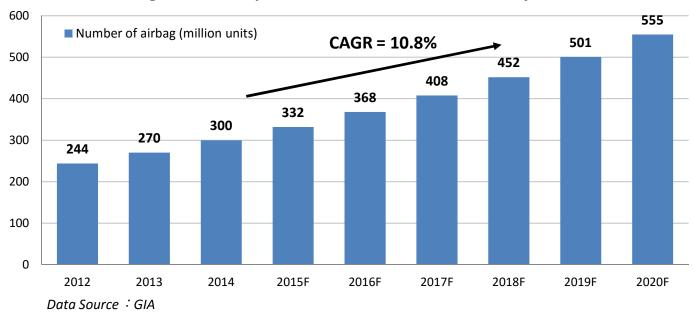


Revenue break down (%) for Iron Force

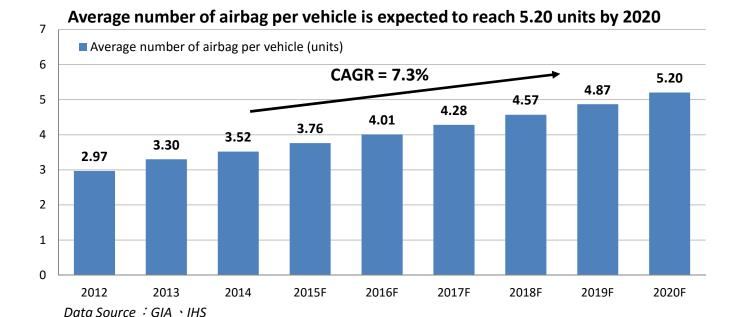


Updating & Planning – Market





Global airbag market is expected to reach 555 million units by 2020



Updating & Planning – Market Breakdown



NTD (sales ; % of autoparts division sales)

	А	Т	Z	Others	Total
Airbag inflator parts	16Q148 Mn6.1%2015118 Mn4.6%2014115 Mn5.0%2013129 Mn6.7%2012150 Mn9.1%	16Q1185 Mn 23.4%2015620 Mn 24.1%2014644 Mn 28.2%2013568 Mn 29.6%2012592 Mn 35.9%	16Q161 Mn7.8%2015204 Mn7.9%2014146 Mn6.4%2013156 Mn8.1%2012144 Mn8.7%	16Q126 Mn3.3%2015109 Mn4.2%2014141 Mn6.2%2013129 Mn6.7%2012112 Mn6.8%	16Q1320 Mn 40.5%20151,051 Mn 40.8%20141,047 Mn 45.8%2013982 Mn 51.3%2012998 Mn 60.6%
Seat belt Pre-tensional tube	16Q1262 Mn 33.2%2015867 Mn 33.7%2014761 Mn 33.3%2013620 Mn 32.4%2012481 Mn 29.2%	16Q164 Mn8.1%2015232 Mn9.0%2014161 Mn7.1%2013105 Mn5.5%201284 Mn5.1%	16Q169 Mn8.7%2015179 Mn7.0%2014152 Mn6.7%201394 Mn4.9%201213 Mn0.8%	-	16Q1395 Mn 49.9%20151,279 Mn 49.6%20141,074 Mn 47.0%2013819 Mn 42.7%2012578 Mn 35.1%
Precision tubes for EPS	-	-	16Q171 Mn8.9%2015226 Mn8.8%2014135 Mn5.9%2013104 Mn5.4%201271 Mn4.3%	-	16Q171 Mn 8.9%2015226 Mn 8.8%2014135 Mn 5.9%2013104 Mn 5.4%201271 Mn 4.3%
Others	-	-	16Q13 Mn201521 Mn201428 Mn201311 Mn20120.8 Mn	16Q1 2 Mn 2015 0.9 Mn	16Q15 Mn201522 Mn201428 Mn201311 Mn20120.8 Mn
% of autoparts group sales (2016 Q1)	39.2% 310 Mn	31.4% 248 Mn	25.8% 204 Mn	3.6% 28 Mn	790 Mn
% of autoparts group sales (2015)	38.2% 986 Mn	33.1% 852 Mn	24.4% 630 Mn	4.3% 110 Mn	2,577 Mn
% of autoparts group sales (2014)	38.34% 876 Mn	35.28% 806 Mn	20.20% 461 Mn	6.18% 141 Mn	2,284 Mn







Thank You

Deputy speaker: Terry Lin

Email: terrylin@irf.com.tw

Website: www.ironforce.com.tw

Disclaimer

This presentation may contain statements that express management's expectations about future events or results rather than historical facts. These forward-looking statements involve risks and uncertainties that could cause actual results to differ materially from those projected forward-looking statements, the company cannot give assurance that such statements will prove correct. For additional information on factors that could cause company's actual results to differ from expectations reflected in forward-looking statements, please see audited reports filed with the Taiwan Stock Exchange corp.