



Stock Code: 2228.TW/2228 TT

Disclaimer

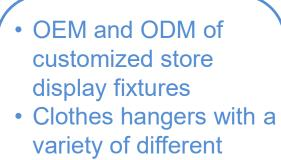


- This report and released message contains information about corporate prospects, financial updates and sales forecasts, established on the basis of internal resources and external reference sharing. The actual performance may be different from expressed or implied predictions due to uncontrollable and/or unpredictable risks.
- All prospects reflect Iron Force's expectations toward the future, and may be subject to change and Iron Force reserves the right to alter, update and change relevant information from time to time without prior notice.

Operating overview: Product mix breakdown

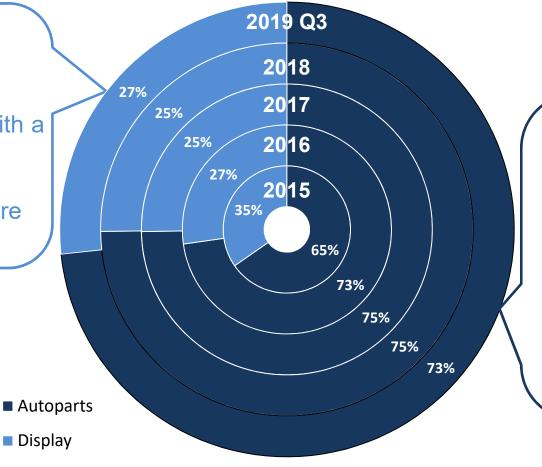


Revenue break down (%) for Iron Force



materials

Complete retail store design

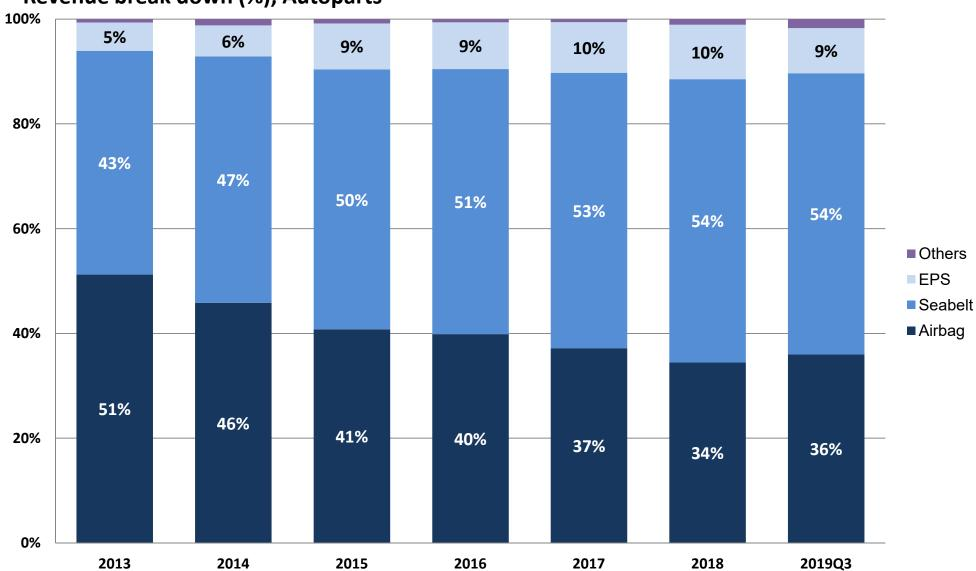


- Airbag inflators and precision metal parts for automotive safety systems
- High precision metal tubes for seatbelt retractor / pretensioner systems
- Steering columns/shafts and related components for the EPS system

Main Autoparts Products



Revenue break down (%), Autoparts



Main Autoparts Products





Performance -



2015-2019Q3 Income Statement

Currency: NTD'000

	Y2015		Y2016		Y2017	,	Y2018		Y2019 Q3	
		%		%		%		%		%
Gross Sales	3,944,842	100.00%	4,461,014	100.00%	4,325,937	100.00%	4,223,941	100.00%	3,448,493	100.00%
Cost of Goods Sold	2,697,479	68.38%	3,037,565	68.09%	3,061,097	70.76%	3,061,866	72.49%	2,492,389	72.27%
Gross Profit	1,247,363	31.62%	1,423,449	31.91%	1,264,840	29.24%	1,162,075	27.51%	956,104	27.73%
Operating Expense	542,808	13.76%	543,232	12.18%	614,233	14.20%	634,852	15.03%	460,989	13.37%
Operating Profit	704,555	17.86%	880,217	19.73%	650,607	15.04%	527,223	12.48%	495,115	14.36%
Non-Operating Income (Expense)	119,545	3.03%	49,586	1.11%	132,493	3.06%	177,916	4.21%	95,771	2.78%
Pre-Tax Income	824,100	20.89%	929,803	20.84%	783,100	18.10%	705,139	16.69%	590,886	17.13%
Income Tax	204,057 24.76%	5.17%	242,112 26.04%	5.43%	232,940 29.75%	5.38%	203,042 28.79%	4.81%	134,477 22.76%	3.90%
Net Income	620,043	15.72%		15.42%		12.72%		11.89%		13.24%
EPS	8.55		9.09		7.26		6.63		6.02	





CapEx:	PLN / MM
Land	5.54
Building	42.68
Machinery	23.68
Total	71.90

Land area: 47,970*m*²

Plant area: 13,200*m*²

- •機加工設備9月中下旬到波蘭廠, 開始試產。
- •ED、廢水處理設備12月完工。
- •2020年初可開始量產。





Thank You

Speaker: Terry Lin

Email: terrylin@irf.com.tw

Website: www.ironforce.com.tw

Disclaimer

This presentation may contain statements that express management's expectations about future events or results rather than historical facts. These forward-looking statements involve risks and uncertainties that could cause actual results to differ materially from those projected forward-looking statements, the company cannot give assurance that such statements will prove correct. For additional information on factors that could cause company's actual results to differ from expectations reflected in forward-looking statements, please see audited reports filed with the Taiwan Stock Exchange corp.